# **BOARD OF COUNTY COMMISSIONERS** JASPER COUNTY, GEORGIA

# **CALLED MEETING AGENDA**

## \*\*\*\*COMMISSIONERS MEETING ROOM GROUND FLOOR\*\*\*\* MONTICELLO, GEORGIA

**JANUARY 13, 2022** 6:00 p.m.

\*\*\* The meeting will be live streamed Via Facebook on the Jasper County Georgia Facebook Page. \*\*\*See Revised Continued Precautions in Response to Covid-19 at bottom of Page 2. \*\*\* Citizen Access will be available with limited Seating. \*\*\*

I. Call to Order (6:00 p.m.)				
NAME	PRESENT	ABSENT	LATE	ARRIVED
DISTRICT 1 – SHEILA G. JONES				
DISTRICT 2 – BRUCE HENRY, CHAIR				
DISTRICT 3 – DON JERNIGAN				
DISTRICT 4 – GERALD STUNKEL – VICE-CHAIR				
DISTRICT 5 - STEVEN LEDFORD				
II. Pledge of Allegiance –				

II. Pledge of Allegian	nce –
------------------------	-------

**Invocation – District 1** III.

#### IV. **Approval of Agenda**

#### V. Consent Agenda -

#### VI. Public Hearing

Public Hearings are conducted to allow public comments on specific advertised issues such as rezoning, ordinances, policy development and other legislative actions to be considered by the County Commissioners. Following the public hearing, the Board of Commissioners will take action on each item presented below.

# VII. Presentations/Delegations

Presentation/Delegations allows scheduled speakers to address the Commission for not more than ten (10) minutes on specific topics or for recognition of citizens, county employees or other events by the Commissioners.

#### VIII. Citizens Comments

The Citizens Comments section of the Agenda allows citizens who sign up to address the Commission for not more than three (3) minutes on specific topics. The County Attorney will keep time. Please be courteous of the 3 minute time limit. Comments noted from citizens via the Jasper County FB Page.

### IX. County Commissioner Items

### X. Regular Agenda

#### **Business Items:**

- 1. Adopt Final Redistricting Map Legislative Reapportionment Office Draft
- 2. Planning and Zoning Services Third Party Provider

### **XI.** County Attorney Items

# XII. County Manager Update

#### **XIII. Executive Session**

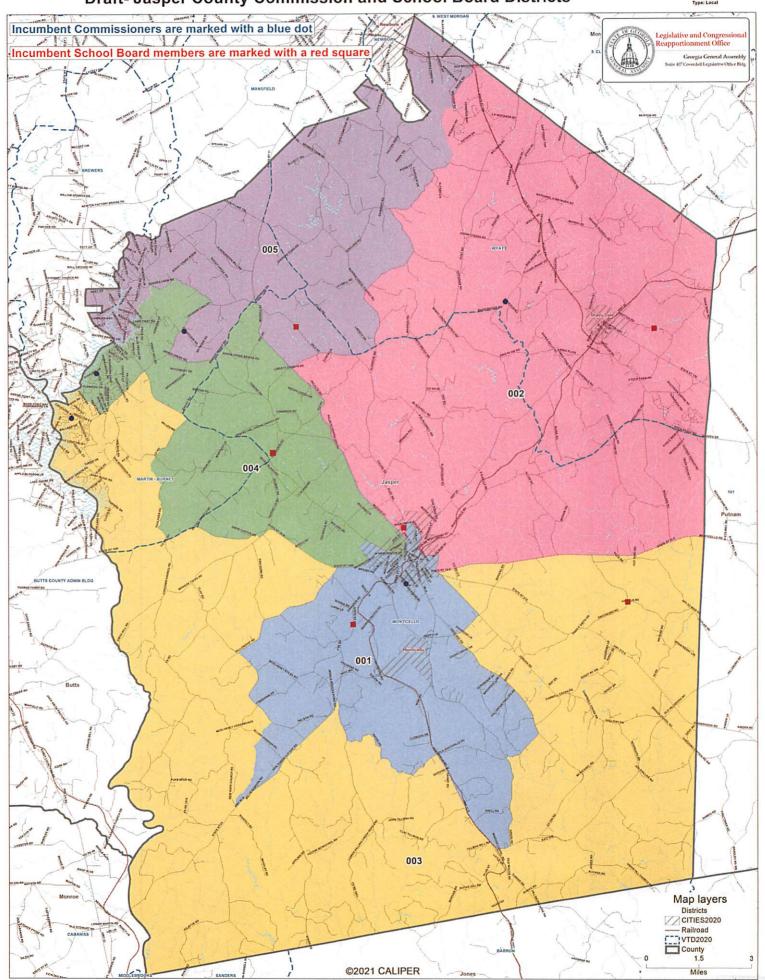
Consultation with County attorney to discuss pending or potential litigation as provided by O.C.G.A. §50-14-2(1); Discussion of the future acquisition of real estate as provided by O.C.G.A. §50-14-3(4); and discussion on employment, compensation, or periodic evaluation of county employees as provided in O.C.G.A. § 50-14-3(6)

# XIV. Adjournment

### \*\*\*\*Details for Meeting Attendance\*\*\*\*

- All persons will be temperature checked at the door.
- Temperature readings of 100.4 or higher will not be allowed to enter the building.
  - Masks will be provided and recommended to be worn, but not required.
    - Seating will be Limited.

<b>Business Iter</b>	<u>n 1:</u>
Agenda Req	uest – Jasper County BOC
Department	Board of Commissioners
Date:	January 13, 2022
Subject:	Adopt Final Redistricting Map – Legislative Reapportionment Office Draft
Summary:	
BOC needs to Reapportionn	adopt the final redistricting map Draft as finalized by the State Office of nent.
Background	<b>:</b>
Jasper County options.	y BOC engaged the Northeast Georgia Regional Commission to develop redistricting map
The State Leg	gislative and Congressional Reapportionment Office required certain technical revisions.
Cost:	
Recommend	ed Motion:
	opts the attached Final Redistricting Map Draft as finalized by the State Reapportionment athorizes submission to Representative Holmes Office for drafting legislation.



User: Jasper Co.

Plan Name: jasperccsb-draft1-2022

Plan Type: Local

# **Population Summary**

Monday, January 10, 2022 5:38 PM

**Summary Statistics:** 

Population Range:

2,903 to 2,932

Ratio Range:

0.01

Absolute Range:

-15 to 14

Absolute Overall Range:

29

Relative Range:

Relative Overall Range:

-0.51% to 0.48%

0.99%

Absolute Mean Deviation: Relative Mean Deviation:

10.40 0.36%

Standard Deviation:

11.29

District	Population De	viation	% Devn.	[18+_Pop] [%	18+_Pop] [9	% NH_Wht]	[% NH_Blk]	[% Hispanic Origin]	[% NH_Asn]	[% NH_Ind] [%	NH_Hwn]	[% NH_Oth]	[% NH_2+ Races]
001	2,906	-12	-0.41%	2,169	74.64%	38.78%	53.13%	4.89%	0.07%	0.17%	0%	0.55%	2.41%
002	2,921	3	0.10%	2,191	75.01%	71.21%	15.61%	7.98%	0.1%	0.21%	0%	0.55%	4.35%
003	2,932	14	0.48%	2,298	78.38%	87.04%	6.31%	3%	0.24%	0.14%	0%	0.58%	2.69%
004	2,903	-15	-0.51%	2,202	75.85%	85.08%	5.41%	3.58%	0.24%	0.41%	0%	0.28%	4.99%
005	2,926	8	0.27%	2,258	77.17%	86.88%	3.42%	4%	0.1%	0.24%	0.03%	0.17%	5.16%

Total:

14,588

**Ideal District:** 

2,918

Plan Type: Local

# **Population Summary**

Monday, January 10, 2022 5:39 PM

**Summary Statistics:** 

Population Range:

2,903 to 2,932

Ratio Range:

0.01

Absolute Range:

-15 to 14

Absolute Overall Range:

29

Relative Range:

-0.51% to 0.48%

Relative Overall Range:

0.99%

Absolute Mean Deviation: Relative Mean Deviation:

10.40 0.36%

Standard Deviation:

11.29

District	Population De	viation	% Devn.	[18+_Pop] [%	18+_Pop]	[% NH18+ _Wht]	[% NH18+ _Blk]	[% H18+ _Pop]	[% NH18+ _Asn]	[% NH18+ _lnd]	[% NH18+ _Hwn]	[% NH18+ [9 _Oth]	% NH18+_2 + Races]
001	2,906	-12	-0.41%	2,169	74.64%	40.11%	54.31%	3.5%	0.09%	0.05%	0%	0.55%	1.38%
002	2,921	3	0.10%	2,191	75.01%	72.93%	17.16%	6.66%	0.14%	0.27%	0%	0.5%	2.33%
003	2,932	14	0.48%	2,298	78.38%	88.29%	6.35%	2.13%	0.3%	0.17%	0%	0.48%	2.26%
004	2,903	-15	-0.51%	2,202	75.85%	87.28%	4.95%	2.82%	0.32%	0.5%	0%	0.14%	4%
005	2,926	8	0.27%	2,258	77.17%	87.73%	3.54%	3.06%	0.13%	0.31%	0%	0.18%	5.05%

Total:

14,588

**Ideal District:** 

2,918



#### GEORGIA GENERAL ASSEMBLY

# Office of Legislative & Congressional Reapportionment

407 Coverdell Legislative Office Building 18 Capitol Square Atlanta, GA 30334 | Phone: 404-656-5063

Gina H. Wright Executive Director

#### **Explanation of Standard Statistic Report Fields**

Heading

Explanation

District

District number

Population

Total number of people in district

Deviation

Number of total people above or below ideal district size

% Devn

Deviation as a percentage

% NH\_Wht

White alone and not Hispanic

% NH\_Blk

Black alone and not Hispanic

% Hispanic Origin

All persons Hispanic (designated as an ethnicity and includes persons from all races)

% NH\_Asn

Asian alone and not Hispanic

% NH\_Ind

American Indian or Alaska Native alone and not Hispanic

% NH\_Hwn

Native Hawaiian or Other Pacific Islander and not Hispanic

% NH\_Oth

Persons of some other race alone and not Hispanic

% NH\_2+ Races

Persons of 2 or more race categories and not Hispanic

%18+ Pop

Percentage of persons age 18 and older

% NH18+\_Wht

White alone and not Hispanic persons age 18 and older

% NH18+\_Blk

Black alone and not Hispanic persons age 18 and older

% H18+\_Pop

Hispanic persons age 18 and older (designated as an ethnicity and includes persons from all races)

% NH18+\_Asn

Asian alone and not Hispanic persons age 18 and older

% NH18+\_Ind

American Indian or Alaska Native alone and not Hispanic persons age 18 and older

% NH18+\_Hwn

Native Hawaiian or Other Pacific Islander and not Hispanic persons age 18 and older

% NH18+\_Oth

Persons age 18 and older of any other race alone

% NH18+\_2+ Races


Persons age 18 and older of 2 or more race categories and not Hispanic

Race and ethnicity categories are defined by the U.S Census Bureau. You can find more information here:

https://www.census.gov/topics/population/race/about.html

https://www.census.gov/topics/population/hispanic-origin/about.html

<b>Business Item</b>	<u>12:</u>
Agenda Requ	est – Jasper County BOC
Department:	Planning and Zoning
Date:	January 13, 2022
Subject:	Planning and Zoning Services – Third Party Provider
Summary:	
BOC to discus	ss engaging a third party contractor for assisting with County Planning and Zoning needs.
Background: Cost:	
Recommende Board Discreti	



# TRANSFORMING COMMUNITY DEVELOPMENT

With cost effective building, infrastructure and maintenance solutions



# **OUR STORY**


Commitment to the development and longevity of local communities.

Established in 1992, SAFEbuilt was built on the principle of serving the communities we live, work, and play in by enabling building departments to improve service quality, save money and improve community satisfaction.

Today we provide comprehensive community transformation services to over 1,000 municipalities nationally, supporting the enforcement of safe building, infrastructure and maintenance standards. Helping communities rethink staffing, redefine service delivery, and realize savings.

# SERVICES DESIGNED FOR YOU

Whether your community is facing unpredictable growth, a shortage of certified staff, fluctuating workload, or a large and unique project, SAFEbuilt designs service solutions around your organizational and financial needs.



# **CORE SERVICES**

Solutions that make an impact on your community



## **FULL SERVICE** BUILDING DEPARTMENT MANAGEMENT

- **Building Officials**
- Plan Review
- Inspection Services
- Permit Technicians



#### BUILDING INSPECTIONS

- Accessibility
- Construction Engineering
- Commercial
- Residential
- Fire
- Health
- HUD
- MFP
- New Construction
- Post-Disaster
- Roof
- Structural
- Site/Civil



#### **PLAN REVIEW**

- Commercial
- Residential
- Education Facilities
- Electronic Plan Review
- Fire
- MEP
- Post-Disaster
- Site/Civil
- Seismic
- Structural



#### **CODE COMPLIANCE**

- Land Use Inspections
- Property Maintenance Inspections
- Rental Housing Inspections
- Special Magistrate Services



### PLANNING SERVICES

- Comprehensive Planning
- Land Development Codes
- Municipal Planning
- Planning & Zoning
- Transportation Planning
- Urban Design
- Community Engagement



#### **SPECIALIZED SERVICES**

- Civil Engineering
- Electrical Engineering
- Fire Services
- Surveying and Mapping
- Landscape Architecture
- Environmental
- Program and Construction Management
- Geographic Information System (GIS)

# **BENEFITS**



**Reduced Development Timelines** 



**Guaranteed Turnarounds** 



Lower Costs & Stabilize Budgets



••• Eliminate Staffing Risks



Manage Demand Fluctuations



**Boost Efficiencies** 



MY Improved Customer Service



≡⊕ Expedited Services

# FAQ:

### Our workload fluctuates, will we have to pay for staff we don't need?

We cater each contract to your individual community needs, so you only pay for the services you need; full service, supplemental, or on-call contracts.

#### What does a typical contract look like?

Contracts can be acquired through informal proposals, piggyback contracts or through a Request for Proposal (RFP). Typical contract terms are for 3 years, with options to renew for additional one-year terms.

## What is a typical implementation period?

Depending on the scope of work, we can begin work 24 hours after a signed contract. However, we work with you to develop a program that best fits your needs.

# Can SAFEbuilt operate on our existing technology platform?

Yes, our staff have experience working on all community development platforms as well as our proprietary solution, CommunityCore.

# What are your staffing credentials?

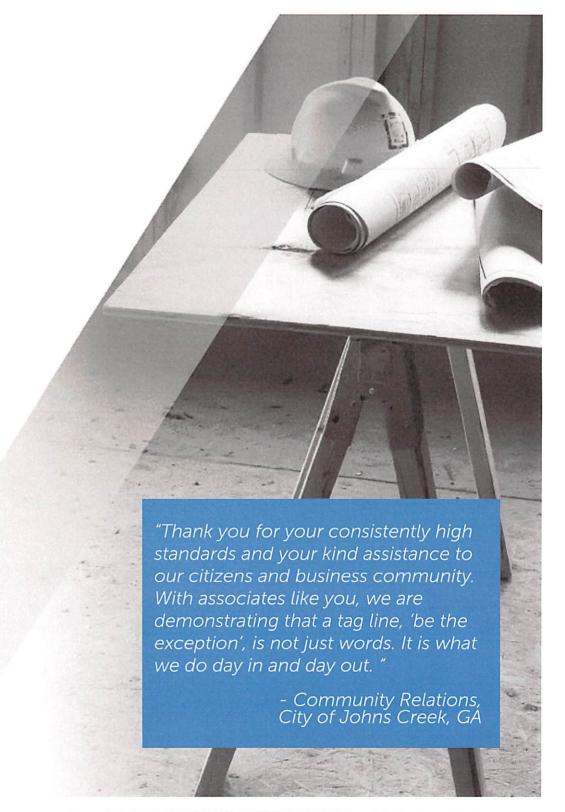
All our staff maintain compliance with all ICC, State, and local certifications specific to their trade.


# What equipment do you provide the staff?

All equipment provided can be customized to your needs, but as a standard, we provide staff with uniforms, vehicles, and all the necessary equipment (cell phone, computer, software) to perform their job.

## How will SAFEbuilt staff be represented in the community?

SAFEbuilt is a proud corporate partner in all the communities we support. Whether in an office or out in the field, staff are required to behave professionally at all times and wear appropriately logoed apparel.





SAFEbuilt.com 866.944.7111 info@SAFEbuilt.com

